

Stock Code: 878.HK



Disclaimer

This presentation has been prepared by Soundwill Holdings Limited (the "Company") solely for information purposes and does not constitute an offer, recommendation or invitation to subscribe for or purchase any securities and nothing contained herein shall form the basis of any contract or commitment whatsoever.

The information contained in this presentation has been taken from sources deemed reliable by the Company. However, no representation or warranty (express or implied) is given as to the accuracy or completeness of the information contained herein and none of the Company and/or its affiliated companies and/or their respective employees and/or agents accepts any responsibility or liability as to, or in relation to, the accuracy or completeness of the information and opinions contained in this presentation or as to any information contained in this presentation remaining unchanged after the issue thereof.

This document may contain statements that constitute "forward-looking statements", including, but not limited to, statements relating to the implementation of strategic initiatives, and other statements relating to our future business development and economic performance. While these forward-looking statements represent our judgments and future expectations concerning the development of our business, a number of risks, uncertainties and other statutory requirements may render actual developments and results to differ materially from our expectations.

The Company and/or its affiliated companies and/or their respective employees and/or agents will not assume the liabilities arising from the usage and explanation of the information contained in this document or the actions or claims in respect thereof (including, without limitations for any claim, proceedings, action, losses, expenses, damages or costs).

This document (and the information contained herein) is not for publication or distribution to any person(s) except as permitted by us.



Company Overview

About Soundwill

Stock code : 878.HK

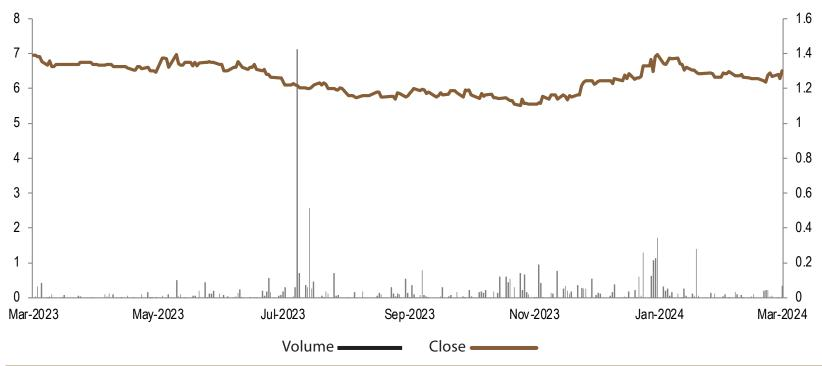
Listing date : March 1997

No. of issued shares (as at 20 Mar 2024) : 283,308,635 shares

Share price (as at 20 Mar 2024) : HK\$6.50

Market cap (as at 20 Mar 2024) : HK\$1.84 billion

Stock Price Performance





Company Overview

A niche property play in Hong Kong with proven track record in property redevelopment

- Completed more than 100 redevelopment projects since its inception 30 years ago

Commercial

- Mainly focused on buildings with high potential redevelopment value in Hong Kong
- Actively participated in urban redevelopment

Property Investment







Residential



Industrial








Kai Kwong Commercial Building



Causeway Bay



Wan Chai



Kai Kwong Commercial Building

Tai Hang



Causeway Bay





Soundwill's Footprint

Industrial





Commercial





Residential













Property Investment















Kai Kwong Commercial Building



5 years or above

3-5 years

1-3 years

- Sale of un-developed land sites after site re-zoning & modifying building plan
- Property Development self-development industrial property for resale

- Property Development self-development of residential / commercial / industrial properties for resale Property investment & leasing self-development of commercial properties in prime areas



















- 1. Active exploration of high potential old properties
- 2. Purchase premium properties at opportunity times
- 3. Raise property quality



South China Cold Storage Building







金朝陽集團有限公司* SOUNDWILL HOLDINGS LIMITED

Stock Code: 878.HK

2023 **Annual Results**

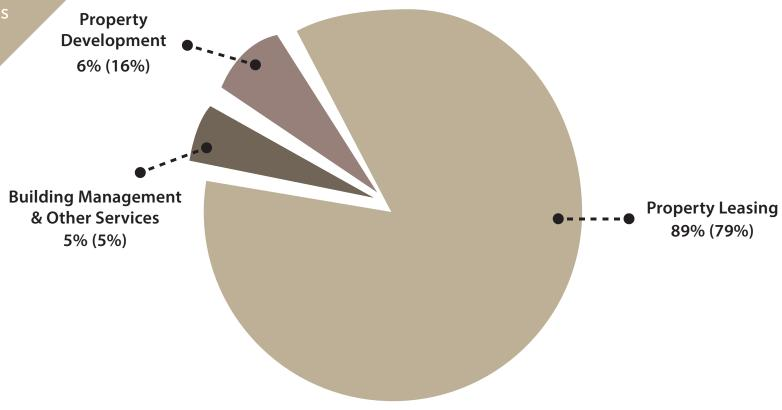
Earnings

	FY 2023	FY 2022	Change
Revenue (HK\$ mil)	395.9	478.4	-17%
Adjusted Profit* (HK\$ mil)	555	197	+182%
Basic Loss Per Share (HK\$)	(2.28)	(0.95)	-140%

^{*}Exclude net loss on fair value adjustments on investment properties, gain on disposal of subsidiaries, investment properties and impairment loss on loan receivables



Revenue by business segments



(Comparative figures of FY2022 in parentheses)

Revenue composition

- Property development: Sales of properties under development
- Property leasing: Rental, signage rental income and rental under mini-storage operation
- Building management and other services



As at	31 Dec 2023 (HK\$ mil)	31 Dec 2022 (HK\$ mil)	Change
Total assets	21,000	22,223	-5.50%
Net assets	18,460	19,176	-3.73%
Cash and bank deposit	1,138	1,395	-18.42%
Total borrowings	1,517	1,775	-14.54%
Gearing ratio*	8%	9%	-1 p.p
Net of cash gearing ratio#	2.1%	2.0%	+0.1 p.p

^{*}Net of cash gearing ratio = (Total borrowings – Cash and bank deposit) / Total equity



^{*}Gearing ratio = Total debt / Total equity





金朝陽集團有限公司* SOUNDWILL HOLDINGS LIMITED

Stock Code: 878.HK

Business Overview

Grade-A Investment Portfolio -Commercial

Hennessy Rd. 新尼涛楚

Top class rental property in the prime location of Causeway Bay



Soundwill Plaza, Causeway Bay

- Total leasing GFA: 245,105 sq. ft.
- Prime location in one of the world's most expensive districts
- Destination of choice for international brands

Floor	GFA (sq. ft.)	Occupancy rate*
G/F & 1/F	18,269	100%
Upper levels	226,836	98%

^{*}As at 31 Dec 2023



Canal Rd. East 堅拿道東

銅鑼灣港鐵站A出口 Causeway Bay MTR Exit A

時代廣場 Times Square 利舞臺廣場 Lee Theatre Plaza

SWP Current Tenants (as at 31 Dec 2023)























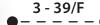










































































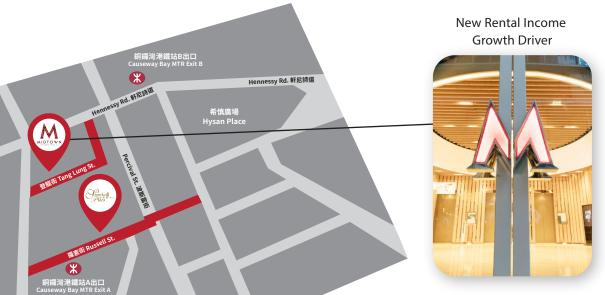




Grade-A Investment Portfolio -Commercial

Hennessy Rd. 新尼斯拉

Top class rental property in the prime location of Causeway Bay



Soundwill Plaza II -Midtown, Causeway Bay

- Total leasing GFA: 218,000 sq. ft.
- Quality tenants

Floor	GFA (sq. ft.)	Occupancy rate*
Non-dining	127,775	95%
Dining	90,225	82%
Total	218,000	89%

^{*}As at 31 Dec 2023



Canal Rd. East 堅拿道東

時代廣場 Times Square 利舞臺廣場 Lee Theatre Plaza

MIDTOWN Soundwill Plaza II

MT Current Tenants (as at 31 Dec 2023)















































1 - 30/F














- Established a multi-platform for publicity activities that products and services offered by tenants would be launched with their peculiar characteristics.
- Optimized to enhance the customer experience of online sales with a simpler, more convenient and faster system, enhancing its competitiveness.
- Expanded our customer base and enhanced our customer loyalty, with the number of new members of our membership programme increased by 15% during the year and the total consumption amount of our members also increased by 60% as compared with last year.





Investment property





10 Knutsford Terrace, Tsim Sha Tsui

- Total leasing GFA: approx.114,000 sq. ft.
- New leasing specifications



Floor	GFA (sq. ft.)	Occupancy rate*
G/F - 3/F	20,000	100%
4/F - 23/F	94,000	69%
Total	114,000	74%

^{*}As at 31 Dec 2023

Kai Kwong Commercial Building, Wan Chai

- Total leasing GFA: approx.33,000 sq. ft.
- New leasing specifications

Kai Kwong Commercia Building





Floor	GFA (sq. ft.)	Occupancy rate*
G/F	2,400	100%
1/F - 21/F	30,656	80%
Total	33,056	81%

^{*}As at 31 Dec 2023



Investment property





THE SHARP, Causeway Bay

(G/F retail space retained for investment purpose)

- Total leasing GFA: approx.5,968 sq. ft.
- New leasing specifications



Floor	GFA (sq. ft.)	Occupancy rate*
G/F - 2/F Shops 1-3	4,570	100%
G/F Shop A	1,398	100%

*As at 31 Dec 2023



Project location

Causeway Bay

Yiu Wa St. and Canal Road East 耀華街及堅拿道東

Development plan

- Commercial development
- Site area: 2,952 sq. ft.
- GFA: 44,000 sq. ft.



Project location

Kwai Chung

South China Cold Storage Building 南華冷房工業大廈

Development plan

- Industrial development
- Site area: 19,134 sq. ft.
- GFA: 180,000 sq. ft.







金朝陽集團有限公司* SOUNDWILL HOLDINGS LIMITED

Stock Code: 878.HK

Sustainability

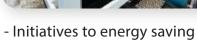
Green Investment





- Rapid Reaction to Extreme Climate







Green Education





- Public Recycling to reduce Landfill Waste







- Caring for the underprivileged





- Sponsoring NGOs



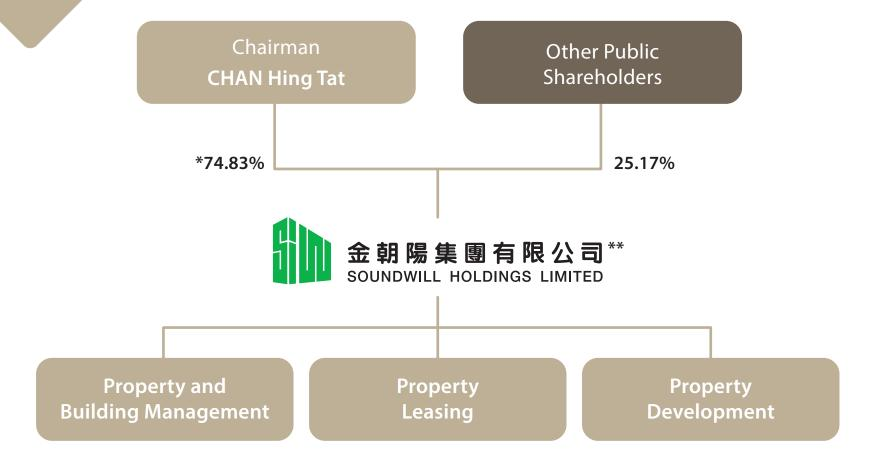




金朝陽集團有限公司* SOUNDWILL HOLDINGS LIMITED

Stock Code: 878.HK

Appendix



No. of issued shares: 283,308,635 shares (as at 20 Mar 2024)

*approximately 74.83% held by a trust, in which the Chairman is a beneficiary

**For identification purpose only

